## Journal of Soil Sciences and Agricultural Engineering

Journal homepage: <u>www.jssae.mans.edu.eg</u> Available online at: <u>www.jssae.journals.ekb.eg</u>

## Assessment of Water Hyacinth Biochar as a Soil Amendment for Sandy Soils

### Abd El-Azeim, M. M.\*; Zainab M. Salah and A. A. Hammam

Cross Mark

#### Soil and Water Science Department, Faculty of Agriculture, Minia University, Egypt.

### ABSTRACT



Soil application of water hyacinth biochar as a source of nutrient- and carbon-rich biomass may be an effective ploy to eradicate this invasive aquatic weed. Incubation trial was conducted to assess effects of water hyacinth biochar addition on some sandy soil biochemical and biological properties and potential carbon sequestration at different application rates and methods. Results demonstrated that pyrolysis of water hyacinth at temperature of 300 °C and 30 min furnace residence time produced biochar with coveted physicochemical properties. Field emission scanning electronic microscopy (FE-SEM) images obtained for water hyacinth biochar showed major macroscopic changes caused by substantial changes in pore structure, surface area and surface morphology due to insufficient carbonization. Soil biochemical and microbiological characteristics after incubation exposed obvious significant improvements at all rates compared to control and varied markedly between addition of biochar as incorporation and broadcasting. Among different treatments, biochar addition as incorporation at the rate of 3% resulted in higher significant increases in most tested soil parameters. Water hyacinth biochar provided nitrogen and carbon immediately via SOC, DOC and DON in treated sandy soils providing energy for microbial biomass compared to control and this reflected by increases in soil values of C-MIC N-MIC and P-MIC. In addition, water hyacinth biocharring would greatly improve sandy soil carbon sequestration at high application rates. It could be concluded that water hyacinth transformation into biochar represents a sustainable strategy for managing these weeds and thus become a valuable organic source for sandy soils and will boost carbon sequestration.

Keywords: Hyacinth Biochar, Carbon Sequestration, Pyrolysis, Incubation Trial.

### INTRODUCTION

Egypt suffers from a continuous population growth and a deterioration in the natural resources of water and soil. This population growth has created and will continue to create unprecedented pressures on the limited soil and water resources to produce more food, fibre, housing and raw materials. Egypt's population (104 million in 2020) is concentrated in the Nile Valley and Delta which are dominated by alluvial fertile soils and are intensively cultivated for food production while they constitute less than 5% of the country total area (Hammam and Mohamed, 2018; Abd El-Azeim et al., 2020). The other 95% dominated by sandy soils, with coarse texture, low fertility and low organic matter (less than 0.5%). Reclamation of these sandy soils by addition of organic matter in order to solve the problems of food and housing for the ever-increasing population, is critical for Egypt's future. In addition, management strategies used for making newly reclaimed sandy soils functionally productive on a long-run basis must be economically viable and also in harmony with the environment. Food production is paramount to human well-being, and the global demand for food productivity is expected to grow by 59-98% by 2050 (FAO, 2017). Global food production is further threatened through water scarcity because of increasing population, pollution and climate change, requiring improved agricultural water use efficiency (Gao et al. 2020).

Moreover, the increase in population in Egypt has led to an increase in agricultural activities and thus the production of large quantities of agricultural organic biomass waste. In

The aquatic weed water hyacinth (*Eichhornia crassipes*) is one of the most pernicious invasive weeds owing to its speedy proliferation rate, ecological adaptability and survival strategies and deleterious impact on environment and water resources and socio-economic development. It was itemized as one of the world's top 10 worst weeds by International Union for Conservation of

addition to rising demand for the constructions of more irrigation and drainage canals that infested with aquatic weeds of water hyacinth under improper maintenance. The disposal of these aquatic weed has become an increasing problem and a growing expense for the country, farmers and agricultural authorities, especially in the light of further water scarcity and climate change (Allam et al., 2020; Gaurav et al., 2020). Organic biomass in general are valuable resources when properly managed and applied to soils, both as a fertilizer and as a soil amendment. Organic biomass can improve soil physical properties (e.g., water retention, aggregate stability), soil chemical properties (e.g., CEC, pH, EC, soil nutrient status) and the biological properties (Stratton, et al., 1995). In specific, water hyacinth aquatic weeds recover a large biomass yield of around 120 t/ha/year, contain worthy nutrients for plant growth and are therefore a potential source for staple organic matter in sandy soil reclamation projects (Allam et al., 2020; Gaurav et al., 2020). Transformation of this huge biomass into biochar would boost biocarbon stability and sequestration and support long term biocarbon storage in soils (Jeffery et al., 2011; Masto et al., 2013).

<sup>\*</sup> Corresponding author. E-mail address: mohyeldeen.elatar@mu.edu.eg

DOI: 10.21608/jssae.2021.182662

Nature (Sharma and Aggarwal, 2020). Many serious threats to the agroecosystem such as blocking irrigation and drainage canals, high water consumption, acting as channels for greenhouse gas emissions from watercourses and destruction of native biodiversity are posed by water hyacinth (Masto *et al.* 2013; Hoko and Toto 2020). Water hyacinth (WH) biomass is cellulosic in nature and when it is disposed or dumped into soils, the carbon in biomass will readily decompose due to high biodegradation (Masto *et al.* 2013; Gaurav *et al.*, 2020). Due to their redundancy, low density and weight, low cost, recyclability and biodegradable properties, a sustainable strategy to manage these weeds are to convert water hyacinth into biochar and apply it in agriculture (Ahmed *et al.* 2018; Allam *et al.*, 2020; Bottezini *et al.*, 2021).

In addition, water hyacinth aquatic plants grow intensively in drainage water and anyway in highly polluted water assimilating nutrients, metal ions, and organic compounds (Rezania et al. 2015; Bottezini et al., 2021). This aquatic plant has also rapid proliferation and can widely infest fresh water bodies as it is the case in the Nile River. Existing control methods for water hyacinth have been insufficient to control its aggressive propagation in nutrient-rich water bodies (Abdel Shafy et al., 2016; Hoko and Toto 2020). As attempts to control water hyacinth population in water bodies have not been completely successful, the best lenitive measure is to find alternative usages of this aquatic plant. The most feasible uses of water hyacinth include production of biogas (Gupta et al. 2012; Gaurav et al., 2020), bio-sorbent for pollution treatment, animal fodder, wastewater treatment (Kamna, 2013); and also, application in agriculture through converting into biochar (Ahmed et al. 2018). In the developing countries, there has been an emphasis on converting these aquatic weeds into useful resources, including animal feed, compost or for biochar production via pyrolysis process (Abdel Shafy et al., 2016; Allam et al., 2020; Khan et al., 2020).

In general, biochar nowadays is considered for carbon sequestration and delivering different soil ecosystem services (Blanco-Canqui, 2021). Biochar is a porous carbonaceous solid material having a relatively high degree of aromatization and strong anti-decomposition ability (Blanco-Canqui, 2021; Bottezini et al., 2021). Biochar is generated by pyrolysis of plant biomass or animal wastes at elevated temperatures (350 °C to 1000 °C), under a limited supply of oxygen (Wu et al. 2017; Ahmed et al. 2018). Biochar is one of the stable forms of carbon and it is rapidly gaining popularity in the last few decades due to the improvement in agricultural productivity, environmental remediation and for carbon sequestration (Das et al., 2016; Blanco-Canqui, 2021). Biochar exhibits a great potential in maintaining soil fertility, deactivating pesticides over abiotic degradation and accelerating pesticide biodegradation (Ding et al., 2017). Biochar is a suitable soil amendment to provide long-lasting carbon enrichment of infertile sandy soils while enhancing water retention (Litvinovich et al., 2016; Hammam and Mohamed, 2018; Mohamed and Hammam, 2019; Safian et al. 2020; Khadem et al., 2021); to enhance macro- and micro-nutrient retention and soil microbial and enzymatic activity (Pokharel et al. 2020; Khadem et al., 2021). Biochar achieves these benefits due to its highly porous carbonaceous structure, wide range of functional high negative charged groups (Lam *et al.*, 2020; Foong *et al.*, 2020), large cation exchange capacity (CEC) (Pradhan *et al.*, 2020; Khadem *et al.*, 2021). Also, water hyacinth biomass is highly suitable for pyrolysis and biochar production due to their high lignocellulosic content (Sakhiya *et al.*, 2020). The pyrolysis temperature and the specific feedstock employed are the primary factors influencing water hyacinth biochar (WHB) yields and characteristics (Pradhan *et al.*, 2020; Bottezini, *et al.*, 2021).

In Egypt, due to the negative impacts of water hyacinth on water courses beside that the large amount of money spent for their removal it becomes very important to find better solutions for the utilization of this aquatic plant (Gaurav, et al., 2020; Mohamed and Rashad, 2020). A number of weed control methods including physical/mechanical removal, chemical methods and biological control agents have been used in Egypt to eradicate or manage water hyacinth. Nevertheless, because of various environmental and financial challenges associated, none of these strategies or their combinations has been effective in completely eliminating this harmful weed. In contrast, water hyacinth has demonstrated its potential in various applications like bioremediation and bio-adsorption of heavy metal from polluted aquatic environment; bioenergy production; means of carbon sequestration; as animal and fish feed; as carbon source for microbial growth; composting, vermicomposting and biocharring (Allam, et al., 2020; Hussain et al., 2020).

Transformation of the abundant water hyacinth biomass in the Nile River into biochar and then adding this biochar to the vast areas of sandy soil existed in Egypt so far can turn these aquatic weeds into a valuable organic matter resource for improving sandy soil physical, chemical and biological properties. Hence, this research presents an overview of the physicochemical properties of water hyacinth and their potential after converting into biochar as a soil fertilizer and/or conditioner for newly reclaimed sandy soils. The scientific aim of this research was to evaluate impacts of water hyacinth biochar addition on some sandy soil biochemical and biological properties and a method of carbon sequestration at different application rates and methods. The hypotheses tested were therefore (1) the conversion of water hyacinth to biochar would improve soil biochemical properties and carbon sequestration potential, (2) soil addition of water hyacinth biochar would increase sandy soil microbial activity and fluoresceine diacetate hydrolysis (FDA) soil activity; and (3) soil incorporation addition of water hyacinth biochar would be greater than soil broadcasting on sandy soil biochemical parameters and carbon sequestration potential.

### **MATERIALS AND METHODS**

After soil incubation with biochar, the estimated sandy soil biochemical properties that affected by water hyacinth biochar addition were soil organic C (SOC), dissolved organic carbon (DOC), and dissolved organic nitrogen (DON). In addition, the microbiological sandy soil properties that were analyzed for are microbial biomass counts of bacteria and fungi (cfu), soil microbial biomass and enzymatic activity by fluorescein diacetate (FDA) hydrolysis, soil microbial biomass carbon (C-MIC), microbial biomass nitrogen (N-MIC), and microbial biomass phosphorus (P-MIC).

#### Experimental Materials and Design.

# Experimental Procedure, design and incubation conditions.

Incubation trial was conducted in a complete randomized block design with factorial treatment combinations of  $2 \times 4 \times 3$  as two biochar application methods (incorporation and broadcasting) and four biochar application rates (0.0%, 1%, 2%, 3%) with three replicates, resulting in a total number of 24 observation pots. These application rates were chosen for an attempt to raise organic matter of the investigated sandy soil by up to 1% as prevalent in these soils under arid conditions.

The experimental treatments included therefore were as following:

- 1- (Control 0.0%) = Untreated sandy soil.
- 2- (Inc. 1%) = Treated sandy soil with biochar by incorporation at 1% rate.
- 3- (Inc. 2%) = Treated sandy soil with biochar by incorporation at 2% rate.
- 4- (Inc. 3%) = Treated sandy soil with biochar by incorporation at 3% rate.
- 5- (Bro. 1%) = Treated sandy soil with biochar by broadcasting at 1% rate.
- 6- (Bro. 2%) = Treated sandy soil with biochar by broadcasting at 2% rate.
- 7- (Bro. 3%) = Treated sandy soil with biochar by broadcasting at 3% rate.

The investigated sandy soil was air dried, sieved to <2 mm and one-kilogram of fine earth was packed into each of 24 pots. These pots were placed in an incubator at 25 °C for 3 days at 60% of field capacity to achieve stable soil conditions (Rowell, 1994). After 3 days, pots were treated with water hyacinth biochar (WHB) at four application rates (0.0, 1%, 2%, 3%) and incubated for 60 days under the same conditions. Soil moisture content was maintained at 60% of water holding capacity by deionised water to achieve stable moisture and aeration conditions, which is in the optimum range of water contents and temperature for maximum possible soil microbial and enzymatic activities. Moisture content of each pot was maintained by daily weight analysis and dropwise deionised water applications. Pots were arranged in a complete randomized block design (3 blocks of 8 pots). Soil samples (10 g) were taken on day 0 and 20 further intervals until day 60 (three replicates of each treatment and control pots) for analyses of changes in some soil biochemical and microbial biomass counts of fungi and bacteria.

### The investigated soil.

The investigated sandy soil detailed in Table (1) was congregated at depth of 30 cm from a private farm at the Eastern Desert (28° 06' 35.57" N and 30° 45' 1.08" E), El-Minia Governorate, Egypt. The soil is designated as sand in texture and consists of fine and coarse sand (32.54% and 60.22%), with 2.43% silt content and 4.81% clay content. In addition, this sandy soil was chosen as its range of physical and chemical properties were similar to most sandy soils that spread throughout Western and Eastern deserts in Egypt.

Prior to initiation of the incubation study, soil was air dried, sieved to < 2.0 mm, and moisture content was adjusted at 15 % before addition of biochar combinations. At the end of incubation period, sub-samples of dried and sieved soil were used to determine soil physical and chemical properties using standard methods of Avery and Bascomb, (1982); Page *et al.*, (1982); and methods of soil analysis by Black, (1965).

 Table 1. Physical and chemical properties of the investigated soil.

Soil Property	Value					
Particle Size Distribution	Coars Sand	Fine Sand Si	lt Clay			
70	32.5	4 60.22 2.4	43 4.81			
Texture grade	Sand	CEC cmolc kg-1 soil	4.22			
F.C %	17.75	O.M g kg <sup>-1</sup> *	4.67			
PWP %	4.78	SOC g kg <sup>-1</sup>	2.68			
WHC %	19.88	EC dS m <sup>-1</sup> at 25 °C	1.73			
A.V(F.C – PWP) %	12.97	Total N g kg <sup>-1</sup>	0.38			
A.V(WHC-PWP) %	15.10	C/N Ratio	7.05			
Bulk Density g/cm <sup>3</sup>	1.64	Total P g kg <sup>-1</sup>	0.19			
Particle Density g/cm <sup>3</sup>	2.61	Total K g kg <sup>-1</sup>	3.22			
pH (1-2.5 water)	8.41	.41 CaCo3 <sup>-</sup> g kg <sup>-1</sup>				
Soluble	Cations	and Anions				
Na <sup>+</sup>		5.28				
Ca <sup>++</sup>		14.65				
Mg <sup>++</sup>		4.48				
$K^+$ (cmol <sub>c</sub> kg <sup>-1</sup> )		2.28				
HCO <sub>3</sub>		12.57				
Cl		5.59				
<u>SO4</u> =	• • • • •	7.47				

\* Organic matter by Loss on ignition method.

#### Water Hyacinth Biochar Preparation and Characteristics.

Biochar illustrated by Figure 1 and detailed in Table 2 was made from water hyacinth (*Eichhornia crassipes*) aquatic weeds collected from the Nile River in March 2019. All the required water hyacinth weeds were collected from the same place of the Nile River to avoid any genetic variations. The collected water hyacinth weeds were dried in air and cut into smaller pieces of 4 to 8 cm then grinded into powder (Figure, 1). Water hyacinth biomass was converted into biochar by pyrolysis process in a muffle furnace at 300 °C temperature with residence time of 30 minutes.



Figure 1. Water hyacinth preparation for pyrolysis and the resulting biochar.

#### Abd El-Azeim, M. M. et al.

Water hyacinth biochar in its loose condition was stored in unsealed plastic bags at 4 °C before addition to the experiments. Sub-samples of biochar were used to determine some physiochemical properties such as particle size distribution, moisture, heavy metals and total nutrients. Most of the methods employed are of a standard laboratory practice as per the procedures described by Avery and Bascomb, (1982) and Bird *et al.*, (2017). Standard methods have also been derived from (Page *et al.*, 1982); and methods of soil analysis (Black, 1965). Water hyacinth biochar was then added to the investigated sandy soil alone at the rates of 0.0, 1%, 2%, 3%, on a dry weight basis at the same rates by two methods of application (Broadcasting and incorporating) in both experiments.

Experimental pilot studies conducted to optimize the pyrolysis process to transform this abundant biomass carbon into biochar have specified that stable biocarbon increased but biochar yield decreased with increasing pyrolysis temperature. A number of Known weights of air-dried water hyacinth weeds was put in stainless-steel cylinder with lid into a muffle furnace at different temperatures for different times to get maximum staple organic matter and optimal biochar characteristics for improving sandy soil quality parameters. The resulting water hyacinth biochar (WHB) was analyzed for organic carbon (OC) using a modified Walkley and Black method (Nelson and Sommers, 1996) to assess the labile organic carbon fraction in water hyacinth biochar. By contrast, biochar staple total organic matter was determined using loss on ignition (LOIOM) method by burning dry water hyacinth weeds in a muffle at 650 °C for six hours in an open silica crucible (Page et al., 1982). Biochar stable organic matter index was calculated as follows: BSOM = LOIOM- $(OC \times 1.724)$  while labile organic carbon index was calculated as OC/LOIOM ratio and stable organic matter biochar yield index (SOMBYI) after pyrolysis was determined as following: BSOMYI = (Water hyacinth biochar yield/100) × BSOM (Masto et al., 2013).

Table 2.	Some	physicochemica	l propert	ties of the	studied water	r hyacinth	biochar (WHB).

Biochar property	Value	Biochar property	Value	
pH(1-`0·)	6.51	Total P g kg <sup>-1</sup>	5.00	
EC dS m <sup>-1</sup> at 25 °C	3.31	N/P Ratio	2.00	
CEC cmol <sub>c</sub> kg <sup>-1</sup> soil	45.66	Water absorption capacity (%)	256.88	
Dry Solids %	74.40	Bulk Density (BD) g cm <sup>-3</sup>	0.25	
Ash %	16.90	Total Ca <sup>+2</sup> g kg <sup>-1</sup>	9.00	
Total Organic Matter g kg <sup>-1</sup> (LOIOM)*	658.00	Total Mg <sup>+2</sup> g kg <sup>-1</sup>	3.3	
Organic Carbon (OC) g kg <sup>-1</sup>	265.00	Total K <sup>+</sup> g kg <sup>-1</sup>	6.60	
Biochar Staple OM index (BSOMYI)* g kg-1	136.77	Total Na <sup>+</sup> g kg <sup>-1</sup>	0.55	
Labile Carbon Index (OC / LOIOM) Ratio	40.27	Total sulphur g kg <sup>-1</sup>	0.25	
Total N g kg <sup>-1</sup>	10.00	Total Fe mg kg <sup>-1</sup>	1757	
C/N Ratio	26.50	Total Mn mg kg <sup>-1</sup>	908	
Staple Organic Matter g kg <sup>-1</sup>	201.14	Total Cu mg kg <sup>-1</sup>	845	
Biochar yield (%)	68%	Total Zn mg kg <sup>-1</sup>	645	
Particle size distribution%				
Coarse sand%	0.00%	* LOIOM	·	
Medium sand %	0.00%	* BSOMYL – Blochar staple organic matter inde		
Fine sand % ( $0.5 - 0.05 \text{ mm}$ )	18%			
Silt + Clay% (< 0.05 mm)	82%			

# FE-SEM morphology analysis of water hyacinth biochar.

To spectate water hyacinth biochar (WHB) surface morphology, field emission scanning electronic microscopy (FE-SEM) pictures were taken at different magnifications (15 kV  $\times$  500, 1000. 2000, 3500 and 5000) using a Sigma-300 (Zeiss) variable pressure operated with 10 to 15 kV accelerating voltage.

#### Zeta $\zeta$ -potential of water hyacinth biochar and soilbiochar mixtures measurements.

Zeta  $\zeta$ -potential of water hyacinth biochar and soilbiochar mixtures at different application rates were measured via an automated Malvern electrophoresis apparatus, equipped with a microchip unit for statistical analyses. For zeta potential records, a 50mg sample was transported into aqueous solution was mixed consistently with a magnetic agitator. All zeta potential measurements were carried out at 100 mg/L concentration as that the  $\zeta$ potential deviates to some extent and then remains always constant at concentration of 100 mg/L.

# Analyses of some soil biochemical properties and carbon sequestration.

Once after incubation, soil samples were sieved (< 2mm) and then incubated for 10 days at 250C under 65% of

soil field capacity. After incubation, soil samples for the determination of soil biochemical properties were sieved to pass a 0.5 mm mesh and reported means were calculated on soil oven dried bases (1050C). Walkley and Black method was used to determine soil organic C (SOC) (Nelson and Sommers, 1996), and steam distillation method using N analyzer (Kjeltech 2100, Foss) for mineral N (Mulvaney, 1996). Dissolved organic nitrogen (DON) and dissolved organic carbon (DOC) were determined by the method described by Smolander and Kitunen (2002) using multi-N/C Analyzer (Jena, Germany). After aerobic incubation, the chloroform fumigation-extraction method of 25 gm of moist soil (Dinesh et al., 2013) was used to determine soil microbial biomass carbon (C-MIC), microbial biomass nitrogen (N-MIC) using (multi-N/C 2100, analyzer Jena), and microbial biomass phosphorus (P-MIC) using kEC of 0.45, kEN of 0.54 and kEP of 0.40, respectively. Soil organic carbon (SOC) content of sandy soils amended with water hyacinth biochar divided by the corresponding SOC content of unamended soils was used to calculate carbon pool index (CPI) and to derive the carbon sequestration potentials resulting from water hyacinth biochar application in sandy soils reclamation projects (Calderón et al., 2015; Khadem et al., 2021).

#### Total counts of bacteria and fungi.

At the end of the incubation period, plate count technique in accordance with Alef (1995) was used to determine total counts of bacteria and fungi in soil samples after incubation. On nutrient agar, colony forming units (CFU) of total bacteria was counted, while colony forming units (CFU) of total fungi was counted on glucose agar media. To evaluate the effects of water hyacinth biochar addition on microbial population (Fungi and Bacteria) at different application rates and methods, 10 grams of the incubated soils were collected after 60 days of incubation and then were added to 95 ml of sterilized water, shaken for 5 min, then the solution was diluted  $(10^{-1} \text{ to } 10^{-6})$  and then the resulting solutions were plated directly onto the surface of nutrient agar medium for bacteria, and Martin (1950) medium for fungi and then incubated again at 25 °C for 10 days under 65% of soil field capacity then, the colony forming units were counted (CFU).

#### The media used were as following.

- Nutrient Agar: Beef extract (3g), Yeast extract (2g), Peptone (5g), Agar (15g), Distilled water to 1000 mL and pH (7.0).
- Modified Czapek's Dox Agar Medium: Sucrose (30g), NaNO<sub>3</sub> (3g), MgSO<sub>4</sub>.7H<sub>2</sub>O (0.5g), KCl (0.5g), FeSO<sub>4</sub>.4H<sub>2</sub>O (0.01g), K<sub>2</sub>HPO<sub>4</sub> (1g), Agar (12g), Tap water to 1000 mL and pH 7.2.
- Martin's Medium for Fungi: Glucose (10g), Peptone (5g), KH<sub>2</sub>PO<sub>4</sub> (1g), MgSO<sub>4</sub>.7H<sub>2</sub>O (0.5g), Agar (20g), Distilled water to 1000 mL and Rose Bengal 1 part in 30.000 parts of medium. Streptomycin solution 30 µg mL<sup>-1</sup> medium was added after sterilization just before plating.

# Determination of soil microbial biomass and enzymatic activity by fluorescein diacetate (FDA) hydrolysis.

At the end of incubation, determination of fluorescein diacetate (FDA) hydrolysis as an indicator of microbial biomass and enzymatic activity in soils, is done by incubating the soil sample with buffer and FDA for 1 to 2 hours (Patle et al., 2018). The amounts of fluorescent color formation during the incubation are indicative of the enzymatic activity of the microbial community in the soil sample. The fluorescein diacetate (FDA, mg kg-1 soil h-1) activity was then measured calorimetrically at wavelength of 490nm and compared to a standard curve to determine the relative microbial activity in soil samples using FDA (2 mg ml<sup>-1</sup> acetone) as substrate according to the method described by Patle et al. (2018). Fluorescein diacetate is hydrolyzed by a number of different enzymes, such as protease, lipase, and esterase. The product of this enzymatic reaction is fluorescein, which can be envisioned within cells by fluorescence microscopy or measured by spectrophotometry (Patle et al. 2018; Khadem et al., 2021). Statistical analysis

Analysis of variance was conducted on the experimental data using a completely randomised block design, with three replicates. The experimental data were computed using the procedures available in the (6.11, SAS Institute, 1996) package. Means comparison was done using Duncan's test at the probability level of 5%. Interrelationships between soil parameters was measured using Pearson's correlation coefficient.

#### **RESULTS AND DISCUSSION**

As a sustainable management strategy for sandy soil reclamation projects, water hyacinth biomass as feedstock

was converted into biochar and as it has the potential for carbon sequestration and for improving soil physical, chemical and biological quality parameters. Hence, these results provide an overview of the physicochemical properties of water hyacinth biochar and their potential as a carbon sequestration means and soil fertilizer and/or conditioner for reclaiming pristine sandy soils.

# Physicochemical characteristics of water hyacinth biochar (WHB).

Results of this research demonstrated that pyrolysis of water hyacinth biochar infested the Nile River and watercourses in Egypt at temperature of 300 °C produced biochar with desirable physicochemical properties for reclaiming sandy soil under arid conditions (Table 2). Pilot studies conducted to optimize the pyrolysis process for the transformation of this abundant biomass into biochar have determined that biochar stable biocarbon and clay plus silt size particles content increased but biochar yield decreased with increasing pyrolysis temperature. Total yield of organic carbon (265.0 g kg<sup>-1</sup>) and clay + silt fractions (82%) in the resulting water hyacinth biochar was found to be optimal at a pyrolysis temperature 300 °C and a furnace residence time of 30 minutes. In addition, these pyrolysis circumstances have produced suitable biochar as a soil conditioner under arid conditions in terms of biochar physicochemical properties such as pH (6.51), biochar EC (3.31 d Sm<sup>-1</sup>), CEC (45.6 cmol<sub>c</sub> kg<sup>-1</sup>), bulk density BD (0.25 g cm<sup>3</sup>), and water absorption capacity 256. 88%. Therefore, adding biochar with such physicochemical properties to the dominant sandy soils in Egypt can improve their physical, chemical and biological properties under arid conditions. This study demonstrated that biocharring of water hyacinth at low temperature of 300 °C is the dominant factor, suitable for slow pyrolysis, favoring optimum biochar physicochemical characteristics. Cornette et al., (2018) indicated that water hyacinth biochar yields negatively correlated ( $R^2 = 0.93$ ) with increasing pyrolysis temperature. The highest yield of biochar (62.2%) was obtained at 300°C and declined to (35.9%) as the temperature augmented to 550°C. By contrast, Bottezini et al., (2021) reported that pyrolyzed water hyacinth biochar (WHCB) at 400 °C represents the greatest promising soil conditioner amongst different studied feedstocks, as deduced from its lower aromaticity and C/N ratio and highest P availability.

Literature has reported that biochar can improve soil physicochemical properties, increase soil microbial biomass, plant water and nutrients availability, crop yields, and carbon sequestrations and provide other appropriate agronomic benefits but has minor or no effects on erosion either by wind or water (Abd El-Azeim and Haddad, 2017; Sindhu et al., 2017; El-Naggar et al., 2019; Blanco-Canqui, 2021). These agronomic benefits induced by biochar rely on raw feedstocks characteristics, temperature range of pyrolysis process, resulted biochar physicochemical characteristics, rates and methods of application, climate, soil properties and other ecosystem aspects (Campos et al., 2020). For instance, biochar can improve crop yields more in deteriorated and infertile sandy soils than in fertile and fine-textured clay soils (Sun et al., 2020; Huang et al., 2021; Thi et al., 2021). Masto et al., (2013), reported that the ideal state for achieving maximum staple biocarbon by biocharring water hyacinth (WHB) is 300 to 350 °C

temperature with 30 to 40 min residence time where water hyacinth biochar yield decreased with increased temperature and time, but biochar carbon stability increased with temperature.

These results indicated that water hyacinth biochar yield declined with the increase in pyrolysis temperature and furnace residence time as the standard biochar yield production (68%) was observed at 300 °C and biochar yield decreased sharply above 300 °C temperature and 40 minutes residence time. Higher pyrolysis temperature increases the rate of dehydration and release of volatile components of biomass, and the tendency to lose biomass through incineration increases with increasing pyrolysis duration (Cornette et al., 2018; Garg et al., 2020; Luo et al., 2020). By contrast, the stable organic carbon in water hyacinth biochar seems to increase with increasing pyrolysis temperature as indicated by the direction of oxidized carbon (OC) in water hyacinth biochar. Similar tendencies had been observed by (Masto et al., 2013; Najmudeen, et al., 2019; Hussain et al., 2020). Loss on ignition biochar organic matter (LOIOM) decreased with increasing temperature and time reflecting the increased ash content of WHB at higher pyrolysis temperatures and the ideal ash content (16.9 %) was observed at 300 °C. Carbon liability index (OC/LOIOM) of water hyacinth biochar (WHB) declined with increasing temperature and pyrolysis duration but stable organic matter (SOM) content of WHB increased with increasing temperature and time as SOM shows a peak at 300°C and subsequently decreased probably due to the increase in ash content.

The initial analysis of biochar elements discloses that it principally comprises carbon (C), oxygen (O), hydrogen (H), ash, and trace amounts of nitrogen (N) and sulphur (S) and most of these elements declined with an upsurge in pyrolysis temperature; attributed to loss of volatile components and dehydration of organic compounds (Gujre *et al.*, 2021). By contrast, Biochar produced with higher temperatures of pyrolysis causes increase in the levels of insurgent biocarbon; suggesting maintenance of significantly higher stable biocarbon fractions in soils compared to biochar produced at low temperatures (Shen *et al.*, 2019). In addition, biochar produced at high temperatures results in higher surface area and alkaline biochar enhances metal absorption capacities and uptake dynamics (Shen *et al.*, 2019; Gujre *et al.*, 2021).

### Water hyacinth biochar (WHB) surface morphology.

To magnify raw water hyacinth and water hyacinth biochar (WHB) surface morphology, field emission scanning electronic microscopy (FE-SEM) pictures (Figures, 2 and 3) were taken. Field emission scanning electronic microscopy (FE-SEM) is a useful utensil to depict materials composition, surface topography structure, surface morphology, surface area, material porosity which expected to increase sandy soil water and nutrient retention, provide cavities for harboring microorganisms and boosting fertilizer use efficiencies (Allam et al., 2020; Bottezini et al., 2021). Figure 2 shows the surface topography and morphology of biochar produced from water hyacinth at temperature condition of 300 °C and a burning time of 30 minutes using images of field emission scanning electronic microscope (FE-SEM) at different magnifications (15 kV  $\times$ 500, 1000 and 3.500). As can be seen by this figure, water hyacinth biochar produced under these conditions encompasses some vacuoles and honey-comb like pores structure which may be attributed to insufficient carbonization and probably catalyzed by biopolymers connected by biomolecular bonds in raw material cells. In addition, the SEM images for WHB displays a heterogeneous rough surface, many pores in honey-comb shape at  $15kV \times 3500$  as well as pores in different shapes, size and depth at different magnifications.

In comparison with water hyacinth raw materials, FE-SEM images (Figure, 3) obtained at the same magnifications for water hyacinth biochar shows major macroscopic changes caused by substantial changes in pore structure, surface area and surface morphology due to insufficient carbonization at 300 °C temperature (Cornette et al., 2018; Gujre et al., 2021). By contrast, FE-SEM micrographs for water hyacinth powder displayed puffed nonconductive surfaces compared to resulting water hyacinth biochar having high porous surface area and porosity (Figure 3). Increases of biochar stable biocarbon content, fine particle size and surface functional groups (i.e., -OH, -COOH and -CO) had the major impacts on biochar characteristics, mainly allowing increases to soil CEC and  $\zeta$ -potential of the investigated sandy soils (Lehmann *et al.*, 2011; Masto et al., 2013; Cornette et al., 2018; Luo et al., 2020). Many small cavities were seen in corn biochar due to devolatilization at 600 °C and these cavities occur due to volatiles release and intermediate-size organics (Luo et al. 2018). After water hyacinth pyrolysis, created micropores on biochar surface is ascribed to release of volatile matters, but inside biochar micropores is owing to trapped volatiles expanding total biochar microstructure (Allam et al., 2020; Bottezini et al., 2021). These remarks are consistent with many other previous observations for water hyacinth biochar by Masto el al., (2013); Allam et al., (2020) and Bottezini et al., (2021).

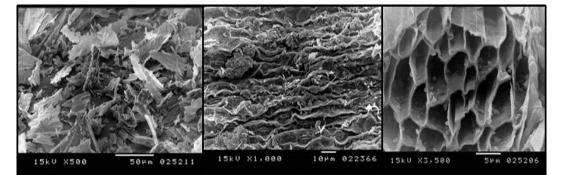


Figure 2. Morphology of water hyacinth biochar surface (SEM images) at different magnifications.

Garg *et al.*, (2020) conducted analyses of FESEM and FTIR to understand the morphological structure of water hyacinth biochar. Images of FE-SEM revealed that water hyacinth biochar contains high porosity and specific surface area, while FTIR analysis indicates three major surface functional groups (i.e., –OH, –COOH and –CO) on the biochar particles. These functional groups indicate that the biochar produced from locally collected water hyacinth is porous and hydrophilic in nature.

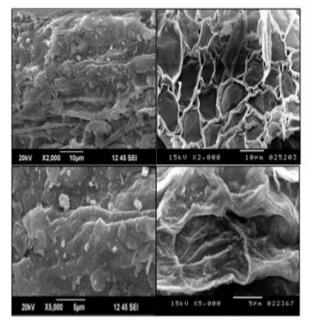


Figure 3. Comparison between raw water hyacinth powder and water hyacinth biochar using scanning electronic microscopy (SEM) images at the same magnifications.

# Zeta $\zeta$ -potentials of sandy soil as affected by biochar addition.

In this study, sandy soil zeta potential peaks as affected by biochar addition either incorporated or broadcasting were determined (Figure 4). Results reported that zeta potentials of biochar addition to sandy soils showed similar trends and biochar addition produced higher negative zeta potentials than control. Sandy soil scale of zeta potential peaks of biochar incorporated addition was significantly higher than that of biochar broadcasting. There is inadequate data presented on how physicochemical parameters such as zeta potential ( $\zeta$ ) of a sandy soil changes in the company of biochar under arid conditions. As illustrated by figure (4), incorporation addition of biochar at 3% application rate vindicated sandy soils to have significant increases of negative zeta  $\zeta$ -potential values (-18.7mV Figure 4C) compared to control (-8.5mV Figure 4A). Whereas, the scale of zeta  $\zeta$ -potentials peaks somewhat decreased (-15.1mV Figure 4B) when biochar mulched over sandy soils. Changes in sandy soil zeta potentials can be described by mechanisms going on between soil particles and biochar functional surface groups leading to more negative zeta  $\zeta$ -potential developments in treated sandy soils with water hyacinth biochar. As expected, since the application rate of biochar increases, zeta  $\zeta$ -potential peaks of sandy soils become more negative. Also, soil reaction (pH) of the treated sandy soils is significantly decreased in the company of biochar and the increase in biochar rates alters the pH of the soil solutions during zeta potentials measurements.

Understanding soil zeta potential variations with biochar addition is important because it controls the magnitude of soil nutrients solubility, availability, leachability and sorption-ability, which plays an important part in sandy soil fertility. The practical implications of zeta potential measurements with various biochar rates will help to not only understand soil physicochemical reactions at the double layer interface but also to manipulate such interactions to improve sandy soil fertility. This is important to increase nutrient adsorption and to avoid leaching and precipitation of nutrients during fertigation process in sandy soils.

The incidence of biochar increased zeta  $\zeta$ -potential of the investigated sandy soils making them more surface negative charged in comparison with the control treatments. Increases of biochar application rates as incorporating might increase stable soil biocarbon content, fine particle size and micropores. In addition, biochar surface functional groups for example, -CO, -OH and -COOH may have significant impacts on soil-biochar mixtures characteristics enabling increases in sandy soil CEC and zeta  $\zeta$ -potential (Luo *et al.*, 2018). However, adding biochar as broadcast has little effect on sandy soil zeta  $\zeta$ -potential and other soil physicochemical characteristics probably due to incomplete mixing of biochar into soils and biochar tendency to float above the soil surface. Similar explanations were attained by Lehmann et al., (2011); Masto et al., (2013); and Luo et al., (2018) who found that the biochar additives to soils produced more negative zeta  $\zeta$ -potential than untreated soils.

In conclusion, when applied to sandy soils under arid conditions, water hyacinth biochar will be exposed to harsh climate with numerous interactions, thus, the stability of organic matter in applied biochar is very critical. The maximum staple organic matter (SOM =  $201.14 \text{ g kg}^{-1}$ ) with water hyacinth biochar (WHB) yield (68%) were observed at 300 °C and 30 min burning duration. Nevertheless, for organic carbon storage in sandy soils under arid conditions, stable organic matter yield is more critical than its total concentration in biochar. The biochar stable organic matter yield index (BSOMYI) increased up to 300°C, and then decreased with increasing temperature. In addition, calculated BSOMYI was decreased with temperature degrees above 300 °C and increasing pyrolysis duration. Highest biochar stable organic matter yield index of 136.77 g kg<sup>-1</sup> was obtained at 300 °C. In addition, results indicated that the optimum biochar organic carbon content (265.00 g kg<sup>-1</sup>) and biochar staple organic matter content (201.14 g kg<sup>-1</sup>) <sup>1</sup>) tends towards reasonable pyrolysis conditions of 300 °C and 30 min burning duration.

As the goal behind biochar application to sandy soils under arid conditions is to improve soil fertility and organic matter content, the ideal conditions were found to be burning biochar at 300 °C for 30 min. Masto *et al.*, (2013) recommended a low temperature moderate pyrolysis (300– 350 °C, 30–40 min) conditions for production of water hyacinth biochar from water hyacinth biomass. Water hyacinth biomass pyrolytic to biochar is a renewable energy resource with many utilities and many marketable activated carbons and other fine materials at lower wholesale price compared to raw biomass. These utilities consist of high storability, hydrophobicity, ease of handling and transportation, and high millability. Biochar's applications are not limited to dense energy; they also comprise soil ecosystem services, water purification and pollutants decontamination (Liang *et al.*, 2019; Amer *et al.*, 2020; Pradhan *et al.*, 2020; Huang *et al.*, 2021).

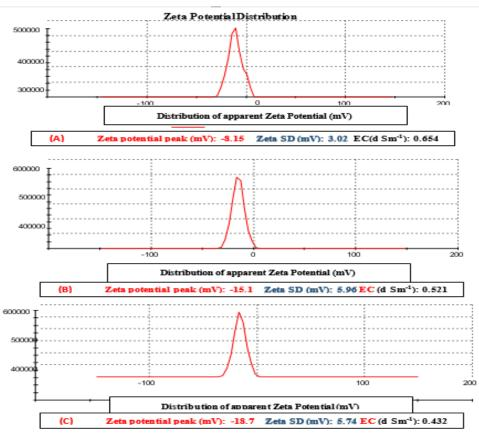


Figure 4. Sandy soil zeta potential peaks as affected by biochar addition. A). Control, B. Biochar broadcasting addition, C). Biochar incorporating addition.

Soil biochemical properties as affected by biochar addition.

Soil reaction (pH), electrical conductivity (EC), organic matter (O.M), cation exchange capacity (CEC), soil organic carbon (SOC), carbon pool index (CPI), dissolved organic carbon (DOC) and dissolved organic carbon (DON) were significantly (P < 0.05) affected by biochar incorporation or broadcasting additions (Table 3) compared to control. Generally, at a perusal of results represented in Table (3), a significant use impact of water hyacinth biochar was observed on the investigated sandy soil biochemical quality parameters compared to untreated soils. Soil biochemical characteristics of the investigated sandy soil after sort-term incubation exposed obvious significant improvements at all biochar treatments. The experimental results showed among different biochar application rates and methods of application, biochar addition as incorporation at the rate of 3% resulted in higher significant increases in most tested soil parameters compared to other treatments. Incorporation addition of water hyacinth biochar significantly decreased soil pH by 0.15, 0.29, 0.53 units, at the application rates of 1%, 2%, and 3%, respectively. Whereas, biochar addition as broadcasting at equal rates of 1%, 2%, and 3% decreased soil pH slightly but also significantly compared to control. By contrast, the slight decreases in sandy soil pH following biochar broadcasting addition are mainly due to most of biochar was floating above soil surface due to its low bulk density. The decrease in sandy soil pH by water hyacinth biochar addition either incorporating or broadcasting can be mainly attributed to incomplete raw water hyacinth burning, lower biochar pH and less ash contents in addition to low pH sandy soil buffering capacity.

Lehmann et al., (2011) reported that oxidation of biomass carbon forming carboxyl groups could also explicate the decrease in soil pH, while increases in soil pH were probably akin to the dissolution of alkaline cations in biochars rich with ashes. Naeem et al., (2018), reported decreases in soil pH with wheat straw biochar addition to a calcareous soil over 50 weeks incubation period (Naeem et al., 2018). Nevertheless, because of high pH Aridisols buffering capacity, biochar addition had no impact on Aridisols soil pH (Elzobair et al., 2016). Despite concerns about increasing soil pH by applying highly alkaline biochars, their effects on soil pH have been minimal (Blanco-Canqui, 2021; Thi et al., 2021). Transformation of water hyacinth to biochar signifies a standby sustainable strategy for managing this recalcitrant aquatic weeds. Biochar from water hyacinth biomass will boost carbon storage, soil fertility, and thus become a valuable organic resource for sandy soils reclamation projects (Jeffery et al., 2011; Thi et al., 2021).

<b>N</b> 10	acastin	5								
Treatment		pН	EC	O.M	CEC	SOC	Carbon pool index	DOC	DON	DOC:
		(1:2.5 water)	dS m <sup>-1</sup>	(g kg <sup>-1</sup> )	(cmol <sub>c</sub> kg <sup>-1</sup> )	(g kg <sup>-1</sup> )	(CPI g kg <sup>-1</sup> )	(mg kg <sup>-1</sup> )	( <b>mg kg</b> <sup>-1</sup> )	DON
Contr	ol	8.41a*	1.73a	4.67a	4.22a	2.68a	1a	18.34a	7.81a	2.34a
Incorporation Inc. 2%	Inc. 1%	8.26b	2.01b	9.21b	6.44a	18.52e	6.47b	73.38e	18.68bc	3.93b
	Inc. 2%	8.12c	2.22b	9.10b	7.39ab	21.07cde	7.86bc	96.74f	22.77b	4.24b
	Inc. 3%	7.88e	2.66c	11.14b	9.08b	23.46b	8.75c	104.98f	24.21b	4.33b
Broadcasting B	Bro. 1%	8.31b	1.88ab	5.64a	6.82a	19.69de	7.34bc	43.44b	11.78ad	3.68b
	Bro. 2%	8.24db	1.99ab	6.37a	7.44ab	20.99bcd	7.83bc	60.46bc	15.17d	3.98b
	Bro. 3%	8.05c	2.11ab	6.23a	8.03ab	22.56bc	8.41bc	76.31d	19.01c	4.01b
	~ .				101 11 1100					

Table 3. Some soil biochemical properties as impacted by water hyacinth biochar addition as incorporation and broadcasting.

\* Figures in a Column followed by the same letters are insignificantly different (P < 0.05).

Even though the addition of water hyacinth biochar (WHB) with either incorporation or broadcasting addition resulted in significant increases (P < 0.05) in the examined sandy soil EC; and that EC values increased with increasing application rates; these impacts were of trivial importance. Since the total pristine sandy soil EC value is less than 2.66 dS m<sup>-1</sup> even at the higher water hyacinth soils incorporated with biochar at 3% application rate, which is much smaller than the edge of 4 dS m<sup>-1</sup> between saline and un-saline soils. Soil addition of water hyacinth biochar increased sandy soil EC to only 2.66 and 2.11 dS m<sup>-1</sup> at 3% application rate in both incorporation addition and broadcasting when compared with the control (1.73 dS m<sup>-1</sup>).

Soil-incorporated water hyacinth biochar (WHB) plays a major role in the increase of sandy soil EC due to complete mixing of water-soluble alkaline cations compared to broadcasting-addition. Raised up sandy soil EC values with different biochar addition methods and application rates could be owing to biochar high content of alkaline cations and ash (29.9%) and then the dissolution and hydrolysis of basic cations in soil solution. Masto *et al.* (2013) reported that soil EC displayed slight elevations with water hyacinth biochar addition, which unexceed the critical level of 4 dS m<sup>-1</sup> for EC in calcareous soils with relatively high CaCO<sub>3</sub> content and buffering capacity.

Given that the investigated sandy soil was alkaline (pH = 8.41), the resulting pH decreased to 7.88 in the case of biochar incorporated at 3% and 8.05 at the same rate as broadcasting, are likely to have a beneficial effect on sandy soil microbial activity, fertility and crop growth. Consequently, produced low-temperature water hyacinth biochars could be safely added to this sandy soil as an organic amendment without a serious threat for soil salinization or alkalinity. Nevertheless, soil pH and EC of biochar-amended soils are expected to increase for a measurable effect on plant and soil biota in the long-term with biochar aging and frequent addition (Backer *et al.* 2016). Further field research is required to establish longer term impacts of these biochars on the pH and EC of these calcareous sandy soils.

Impacts of water hyacinth biochar addition to sandy soil either incorporated or broadcasting at different application rates on some labile soil biochemical and biological properties were determined under incubation conditions (Table 3). Biochar application at different rates caused obvious significant changes in sandy soil OM, CEC, SOC, DOC, and DON compared to control. Levels of OM, CEC, SOC, DOC, and DON were significantly increased as the application rate increased as incorporation addition compared with broadcasting. Ratio of the studied microbial indicator namely DOC: DON followed the same trend as relative biochemical properties being greatest in biochar incorporation addition, broadcasting and minimal in control treatment.

In addition, sandy soil concentrations of organic carbon (SOC) and labile organic fractions such as dissolved organic carbon (DOC) and dissolved organic nitrogen (DON) were significantly influenced by different application rates of water hyacinth biochar. Means of SOC ranged from 18.52 to 23.46 g kg-1 across different biochar treatments, where SOC levels were significantly greater in biochar treatment as incorporation (Inc 3%, 23.46 g kg-1) followed by biochar broadcasting (Bro. 3%, 22.52 g kg-1), and control (0.0%, 18.49 g kg-1). Whereas, means of dissolved organic carbon (DOC) ranged from 18.34 to 104.98 mg kg-1, recording obvious significant increases in biochar incorporating treatments over biochar broadcasting treatments.

Based on changes in soil organic carbon contents (SOC) between amended soils with water hyacinth biochar either incorporating or broadcasting and unamended control, a carbon pool index (CPI) was calculated as total SOC in amended soils divided by the corresponding SOC in the untreated soil (Calderón et al. 2015). The carbon pool index (CPI) indicates the significant effects of adding water hyacinth biochar on the accumulation of total organic carbon in sandy soils. Therefore, in this incubation trial, CPI is used to infer biochar potentials for carbon sequestration following biochar application to sandy soils under arid conditions.

Along with increasing sandy soil fertility and improving soil health under arid conditions, soil application of water hyacinth biochar is primarily aimed at increasing carbon sequestration to mitigate austere climate change. In both methods of application, the soil CPI values after biochar addition were significantly higher than those of control treatments, and tended to increase consistently from 1%, 2% to 3% biochar rates of application. These results indicated that water hyacinth biocharring would greatly improve soil carbon sequestration, especially at high application rates and coarse textured sandy soils. By contrast, high carbon sequestration potentials were found in biochar-amended soils also at higher application rates but at fine-textured clay soils more than coarse-textured soils (Khadem et al., 2021). Moreover, Khadem et al., (2021) reported a significant correlation between soil CPI values and pyrolysis temperatures as high temperature produced biochars with more stubborn and stable biocarbon nature related to their high aromatic concentration. Biochars with low atomic ratios of H/C and O/C has an essential advantage of increasing the sequestering capacity of soil carbon. It could be concluded from these results that water hyacinth biochar produced at 300 °C and 30 min residence time could have higher C

sequestration potentials to mitigate climate change under arid conditions, particularly when incorporation applied at high application rates. In contrast, numerous studies revealed that biochars pyrolyzed at higher temperatures have more C sequestration potential than low-temperature biochars (Ouyang et al. 2014; Khadem *et al.*, 2021).

Biochar addition enhanced SOC, DOC and DON levels in sandy soil under investigation reflected in higher microbial and enzyme activities and these positive effects has been confirmed in many literature (Song *et al.*, 2019; Bottezini *et al.*, 2021). Biochar addition increased soil organic carbon (SOC), dissolved organic carbon (DOC) and dissolved organic nitrogen (DON) and these increases are used as a labile substrate of C and N for soil microorganisms nutrition and plant uptake (Cornette *et al.*, 2018; Garg *et al.*, 2020; Luo *et al.*, 2020).

# Soil biological properties as affected by biochar addition.

After incubation, soil biological properties studied were microbial biomass counts of bacteria and fungi, soil fluoresceine diacetate (FDA) hydrolysis activity, microbial biomass-C (C-MIC.), microbial biomass-N (N-MIC.) and microbial biomass-P (P-MIC). Impacts of different methods of water hyacinth biochar addition on sandy soil microbial biomass counting of bacteria and fungi at different application rates are displayed in Table (4). After soil incubation, means of bacteria or fungi counts were significantly higher in soils treated with biochar as incorporating compared to biochar broadcasting and control reflecting different soil microbial biomass activities. The levels and trends in total counts of bacteria and fungi among different treatments were in the order of biochar addition as incorporation at all rates of 1%, 2% and 3% > broadcasting at all application rates of 1%, 2% and 3% > untreated sandy soils. Obvious and significant observations were detected in sandy soil counts of bacteria and fungi due to different biochar application rates and methods. The increases in these soil biological parameters provided further evidence of healthier conditions for soil microbial biomass in biochar amended sandy soils (Khadem et al., 2021) compared to untreated sandy soils. The poor effects of adding water hyacinth biochar on sandy soil surface compared to mixing with soil on microbial and biological properties may be attributed to the buoyancy of biochar above sandy soil. By contrast, biochar incorporated caused rapid release, diffusion and dispersal of biochar components in sandy soil pores causing increases in soil microbial activities.

Microbial biomass carbon (C-MIC) means ranged from 17.86 to 42.48 mg kg<sup>-1</sup>, microbial biomass nitrogen (N. MIC) ranged from 13.07 to 28.45 mg kg<sup>-1</sup>, and microbial biomass phosphorus (P-MIC) ranged from 8.11 to 21.75 mg kg<sup>-1</sup>, reflecting apparent enhancements in between different biochar addition methods and rates (Table 4). The highest significant levels of C-MIC, P-MIC, and N-MIC were recorded in the incorporation treatment at 3%. After incubation, results of this research revealed that C-MIC, P-MIC, N-MIC, soil bacterial and fungi counts values were relatively lower in treated sandy soils with biochar as mulching compared to incorporating. One conceivable reason to explicate why biochar addition on the studied sandy soil surface produces marked decreases in most biochemical and microbial properties. Existence of water hyacinth biochar above soil surface resulted in significant reductions in readily metabolizable carbon (SOC and DOC) needed by soil microorganisms to increase soil microbial biomass counts of bacteria and fungi and consequently enzyme activities and assuredly the reverse was happened in sandy soilbiochar mixtures. This proves that the most significant factors affecting soil microbial biomass activities in soils are the availability of dissolved organic substrates as reflected by strong intercorrelations between microbial biomass-C and -P with dissolved organic substrates in soils (Khadem et al., 2021).

Water hyacinth biochar provided immediate nitrogen and carbon via higher DON, SOC and DOC in sandy soil compared to control, and this yet provided energy for microbial biomass C, N and P that reflected by increases in soil values of C<sub>-MIC</sub> N<sub>-MIC</sub> and P<sub>-MIC</sub>. Positive high significant intercorrelations (P < 0.05; n = 24) were obtained between C<sub>-MIC</sub>, N<sub>-MIC</sub> and P<sub>-MIC</sub> vis-à-vis soil biochemical properties for instance C<sub>-MIC</sub> and SOC (r = 0.87), DOC (r = 0.77) and DON (r = 0.67); P<sub>-MIC</sub> and SOC (r = 0.67), DOC (r = 0.75) and DON (r = 0.68); N<sub>-MIC</sub> and SOC (r = 0.81), DOC (r = 0.71) or DON (r = 0.69).

by water hy	acinth biochar additio	)n.				
Total Counts of Bacteria and Fungi, FDA and Soil Biological Properties						
Treatment	Total counts of	Total counts of	FDA hydrolysis activity	C-MIC	N-MIC	P-MIC

Table 4. Total counts of bacteria and fungi, FDA hydrolysis activity and some soil biological properties as affected

	Total Counts of Bacteria and Fungi, FDA and Soli Biological Froperues								
Treatment	Total counts of	Total counts of	FDA hydrolysis activity	C-MIC	N-MIC	P-MIC			
	Bacteria (×10 <sup>6</sup> cfu g <sup>-1</sup> )	Fungi (×10 <sup>4</sup> cfu g <sup>-1</sup> )	(mg kg <sup>-1</sup> soil h <sup>-1</sup> )	(mg kg <sup>-1</sup> )	(mg kg <sup>-1</sup> )	(mg kg <sup>-1</sup> )			
Control	28.77 <sup>e</sup>	16.33 <sup>e</sup>	66.67	17.86f	13.07 <sup>d</sup>	8.11 <sup>d</sup>			
Inc. 1%	47.24 <sup>c</sup>	38.77 <sup>bc</sup>	80.45	32.70de	24.13 <sup>b</sup>	17.44 <sup>c</sup>			
Incorporation Inc. 2%	55.23 <sup>b</sup>	40.03 <sup>abc</sup>	109.75	39.99cd	27.62 <sup>a</sup>	18.74 <sup>c</sup>			
Inc. 3%	62.17 <sup>a</sup>	44.73 <sup>ab</sup>	143.25	42.48d	28.45 <sup>a</sup>	21.75 <sup>b</sup>			
Bro. 1%	6 44.60 <sup>cd</sup>	26.23 <sup>d</sup>	74.89	32.47bc	18.22 <sup>c</sup>	14.46 <sup>a</sup>			
Broadcasting Bro. 2%	46.33°	33.97°	89.25	34.75ab	19.11°	15.48 <sup>a</sup>			
Bro. 3%	6 47.23°	38.77 <sup>bc</sup>	91.56	34.44a	23.12 <sup>b</sup>	19.44 <sup>b</sup>			

\* Figures in a Column followed by the same letters are insignificantly different (P < 0.05).

Finally, water hyacinth biochar addition to sandy soils recorded significantly higher rates of C<sub>-MIC</sub>, P<sub>-MIC</sub>, microbial biomass activity (bacterial and fungal counts) and hydrolysis activities of FDA owing to the additive impacts of biochar. Biochar addition to sandy soils whether incorporating or broadcasting recorded higher rates of C<sub>-MIC</sub>, P<sub>-MIC</sub>, N<sub>-MIN</sub>, SOC, DOC, bacterial and fungal counts, and FDA activities compared to control. Biochar soil addition as incorporating might espouse the positive effects of both effects on microbial activity as evidenced by the paralleled levels of soil biochemical and microbial biomass properties at all application rates compared to biochar addition as broadcasting. This indicated that biochar type, production conditions, application rates and methods affected these sandy soils properties in different ways probably due to changes in soil dissolved organic substrates and soil microorganism's growth environment.

After incubation, sandy soil fluoresceine diacetate hydrolysis activity (FDA) arraigned to biochar addition either incorporating or mulching (Table 4). The FDA hydrolysis activity values were significantly (P < 0.05) higher in biochar amended soils either incorporated or mulched at all application rates compared to control. These results indicated that biochar addition triggered the microbial activity in treated sandy soils compared to control with little organic substrates available for microbial degradation. Bhaduri et al., (2016) and Bottezini et al., (2021) reported similar results of soil FDA significant increases induced by significant increases in total SOC, labile DOC and labile DON, soil microbial biomass and improve soil physical properties. Soil FDA hydrolyzing activities were highly stimulated as the application biochar rate increased either incorporated or broadcasted over soil surface. Furthermore, soil FDA hydrolysis activity was significantly stimulated by biochar incorporating addition compared to biochar mulching. Similar results were obtained by Masto et al., (2013) reported that hydrolytic enzymes like FDA were increased in biochar added soils and the maximum FDA activity increase was 50% occurred at the highest water hyacinth rate of 20 g kg<sup>-1</sup> soil. By contrast, Chintala et al., (2014) reported that maize biochar at application rates of 1 and 5% in a short-term incubation study declined soil FDA by 23% in clay and sandy loam soils, while Nielsen et al., (2014) reported no changes in FDA soil activity following biochar application under field conditions and attributed these results to recalcitrant nature of biochar and soil acidic conditions.

The increase in sandy soil microbial biomass and microbiological activities is partially ascribed to higher labile substrates of C and N availability as well as improved sandy soil physical properties conditions following water hyacinth biochar addition. The stimulating effect of water hyacinth biochar is supposed to be due to higher soil content of SOC, DOC, DON, C-MIC, N-MIC, P-MIC compared to control. In addition, the large surface area and negative surface functional groups of biochar provided a favorable microenvironment conditions for microorganisms and more nutrients availability for microorganism's utilization. In general, these results confirmed the role of water hyacinth biochar as a source of labile organic substrates contributing to improvement in sandy soil biochemical and biological properties. Although, water hyacinth biochar contains high amounts of staple organic carbon resistant to microbial decay due to their high aromaticity, these results indicated that water hyacinth biochar is a nutrient-rich organic amendment providing some labile substrates for soil vigorous microbial and enzymatic activities and soil health improvements.

### CONCLUSION

This study confirmed that transforming the abundant water hyacinth biomass in the Nile River into biochar and then adding this biochar to the vast areas of sandy soil existing in Egypt so far can convert these aquatic weeds into a valuable organic matter resource for improving sandy soil physical, chemical and biological properties. Yield of the stabilized organic carbon fraction in the resulting water hyacinth biochar was found to be optimal at a pyrolysis temperature of 300 °C and a furnace residence time of 30 minutes. Sandy soil biochemical and microbiological parameters were significantly increased at different water hyacinth biochar (WHB) application rates and varied markedly between addition of biochar as incorporation and broadcasting. All these soil parameters were significantly greater in sandy soils incorporated with biochar and biochar broadcasting compared to control treatment. Further research under field conditions is required to establish longer term impacts of these water hyacinth biochars on physicochemical properties of these sandy soils.

#### REFERENCES

- Abd El-Azeim, M. M., Haddad, S. A. (2017). Effects of biochar on sandy soil health under arid and semiarid conditions. Sixth International Conference on Environmental Management (CEMEPE and SECOTOX) Thessaloniki, Greece, June 25-30, ISBN: 978-618-5271-15-2.
- Abd El-Azeim, M. M., Sherif, M. A., Hussien, M. S., Tantawy, I. A. A., & Bashandy, S. O. (2020). Impacts of nano- and non-nanofertilizers on potato quality and productivity. Acta Ecologica Sinica, 40(5), 388-397. doi:10.1016/j.chnaes.2019.12.007
- Abdel Shafy, H. I., Farid, M. R. & Shams El-Din, A. M. (2016). Water-Hyacinth from Nile River: Chemical Contents, Nutrient Elements and Heavy Metals. Egypt. J. Chem. 59, No. 2, pp. 131- 143. doi: 10.21608/ejchem.2016.934
- Ahmed, A. B. A., Adel, M., Talati, A., Lobo, V., & Seshadri, V. D. (2021). Effect of Biochar Addition to Soil on Plant Quality. 50, 233-242. doi:10.1007/978-3-030-48973-1\_9
- Alef, P. K. (1995). Nannipieri (Eds.), Methods in applied soil microbiology and biochemistry, Academic Press, London, UK, p. 125
- Allam, F., Elnouby, M., El-Khatib, K. M., El-Badan, D. E., & Sabry, S. A. (2020). Water hyacinth (Eichhornia crassipes) biochar as an alternative cathode electrocatalyst in an air-cathode single chamber microbial fuel cell. International Journal of Hydrogen Energy, 45(10), 5911-5927. doi:10.1016/j.ijhydene.2019.09.164
- Amer, M., Nour, M., Ahmed, M., El-Sharkawy, I., Ookawara, S., Nada, S., & Elwardany, A. (2020). Kinetics and physical analyses for pyrolyzed Egyptian agricultural and woody biomasses: effect of microwave drying. Biomass Conversion and Biorefinery. doi:10.1007/s13399-020-00684-3
- Avery, B. W. & Bascomb, C. L. (1982). Soil survey laboratory methods.Technical Monograph No. 6 Soil Survey of England and Wales, Harpenden.
- Bhaduri, D., Saha, A., Desai, D., & Meena, H. N. (2016). Restoration of carbon and microbial activity in saltinduced soil by application of peanut shell biochar during short-term incubation study. Chemosphere, 148, 86-98. doi. org/ 10.1016/j. chemosphere .2015.12.130
- Bird, M., Keitel, C., & Meredith, W. (2017). Analysis of biochars for C, H, N, O and S by elemental analyser. Biochar Guide Anal. Meth. p. 39.

- Black, C. A. 1965. Methods of soil analyses. II. American Society of Agronomy. Madison, Wisconsin, USA.
- Blanco-Canqui, H. (2017). Biochar and Soil Physical Properties. Soil Science Society of America Journal, 81(4), 687-711. doi:10.2136/sssaj2017.01.0017
- Blanco-Canqui, H. (2021). Does biochar improve all soil ecosystem services? GCB Bioenergy, 13(2), 291-304. doi:10.1111/gcbb.12783
- Bottezini, L., Dick, D. P., Wisniewski, A., Knicker, H., & Carregosa, I. S. C. (2021). Phosphorus species and chemical composition of water hyacinth biochars produced at different pyrolysis temperature. Bioresource Technology Reports, 14, 100684. doi:10.1016/j.biteb.2021.100684
- Calderón, F. J., Benjamin, J., & Vigil, M. F. (2015). A comparison of corn (Zea mays L.) residue and its biochar on soil C and plant growth. PLoS One, 10(4), e0121006.

doi:10.1371/journal.pone.0121006

- Campos, P., Miller, A. Z., Knicker, H., Costa-Pereira, M. F., Merino, A., & De la Rosa, J. M. (2020). Chemical, physical and morphological properties of biochars produced from agricultural residues: Implications for their use as soil amendment. Waste Management, 105, 256-267. doi.org/ 10.1016/ j.wasman.2020.02.013
- Chintala, R., Schumacher, T. E., McDonald, L. M., Clay, D. E., Malo, D. D., Papiernik, S. K., ... & Julson, J. L. (2014). Phosphorus Sorption and Availability from Biochars and Soil/B iochar Mixtures. CLEAN–Soil, Air, Water, 42(5), 626-634. doi.org/ 10.1002/ clen.201300089
- Cornette, B., De Bacquer, D., & Berrevoet, F. (2018). Component separation technique for giant incisional hernia: a systematic review. The American Journal of Surgery, 215(4), 719-726. doi.org/10.1016/j.amjsurg.2017.07.032
- Das, O., Sarmah, A. K., Zujovic, Z., & Bhattacharyya, D. (2016). Characterization of waste derived biochar added bio composites: chemical and thermal modifications. Science of the Total Environment, 550, 133-142. https://doi.org/ 10.1016 /j.scitotenv.2016.01.062
- Dinesh, R., & Chaudhuri, S. G. (2013). Soil biochemical/microbial indices as ecological indicators of land use change in mangrove forests. Ecological indicators, 32, 253-258. doi.org/10.1016/j.ecolind.2013.03.035.
- Ding, Y., Liu, Y., Liu, S., Huang, X., Li, Z., Tan, X., ... Zhou, L. (2017). Potential Benefits of Biochar in Agricultural Soils: A Review. Pedosphere, 27(4), 645-661. doi:10.1016/s1002-0160(17)60375-8
- El-Naggar, A., Lee, S. S., Rinklebe, J., Farooq, M., Song, H., Sarmah, A. K., . . . Ok, Y. S. (2019). Biochar application to low fertility soils: A review of current status, and future prospects. Geoderma, 337, 536-554. doi:10.1016/j.geoderma.2018.09.034
- Elzobair, K. A., Stromberger, M. E., Ippolito, J. A., & Lentz, R. D. (2016). Contrasting effects of biochar versus manure on soil microbial communities and enzyme activities in an Aridisol. Chemosphere, 142, 145-152. doi.org/10.1016/j.chemosphere.2015.06.044

- FAO. (2017). The future of food and agriculture Trends and challenges. Rome.
- Foong, S. Y., Liew, R. K., Yang, Y., Cheng, Y. W., Yek, P. N. Y., Mahari, W. A. W., Lee, X. Y., Han, C. S., Vo, D.-V. N. & Van Le, Q. (2020). Valorization of biomass waste to engineered activated biochar by microwave pyrolysis: progress, challenges, and future directions. Chemical Engineering Journal, 389, 124401. https://doi.org/10.1016/j.cej.2020.124401
- Gao, R., Hu, H., Fu, Q., Li, Z., Xing, Z., Ali, U., ... Liu, Y. (2020). Remediation of Pb, Cd, and Cu contaminated soil by co-pyrolysis biochar derived from rape straw and orthophosphate: Speciation transformation, risk evaluation and mechanism inquiry. Sci Total Environ, 730, 139119. doi:10.1016/j.scitotenv.2020.139119
- GARG, A., HUANG, H., KUSHVAHA, V., MADHUSHRI, P., KAMCHOOM, V., WANI, I., KOSHY, N. & ZHU, H.-H. (2020). Mechanism of biochar soil pore–gas–water interaction: gas properties of biochar-amended sandy soil at different degrees of compaction using KNN modeling. Acta Geophysica, 68, 207-217. https://doi.org/10.1007/s11600-019-00387-y
- Gaurav, G. K., Mehmood, T., Cheng, L., Klemeš, J. J., & Shrivastava, D. K. (2020). Water hyacinth as a biomass: A review. Journal of Cleaner Production, 277, 122214. doi:10.1016/j.jclepro.2020.122214
- Gujre, N., Soni, A., Rangan, L., Tsang, D. C. W., & Mitra, S. (2021). Sustainable improvement of soil health utilizing biochar and arbuscular mycorrhizal fungi: A review. Environ Pollut, 268(Pt B), 115549. doi:10.1016/j.envpol.2020.115549
- Gupta, P., Roy, S., & Mahindrakar, A. B. (2012). Treatment of water using water hyacinth, water lettuce and vetiver grass – a review. system, 49, 50. DOI: 10.5923/j.re.20120205.04
- Hammam, A. A. & Mohamed, E. S. (2018). Mapping soil salinity in the East Nile Delta using several methodological approaches of salinity assessment. The Egyptian Journal of Remote Sensing and Space Sciences. Available online 7 December 2018 https://doi.org/10.1016/j.ejrs.2018.11.002
- Hammam, A. A. & Mohamed, W. S. (2018). Impacts of Biochar in Different Sizes on Sandy Soil Physical and Biological Properties. J. Soil Sci. and Agric. Eng., Mansoura Univ., Vol. 9 (3): 119 - 126.
- Hoko, Z., & Toto, T. N. (2020). Integration of water hyacinth plants into waste stabilization ponds: a case study of Donnybrook 4 Sewage Ponds in Mabvuku-Tafara, Harare, Zimbabwe. Environ Monit Assess, 192(10), 625. doi:10.1007/s10661-020-08579-6
- Huang, W. H., Lee, D. J., & Huang, C. (2021). Modification on biochars for applications: A research update. Bioresour Technol, 319, 124100. doi:10.1016/j.biortech.2020.124100
- Hussain, R., Garg, A., & Ravi, K. (2020). Soil-biochar-plant interaction: differences from the perspective of engineered and agricultural soils. Bulletin of Engineering Geology and the Environment, 79(9), 4461-4481. doi:10.1007/s10064-020-01846-3

- Jeffery, S., Verheijen, F. G., van der Velde, M., & Bastos, A. C. (2011). A quantitative review of the effects of biochar application to soils on crop productivity using meta-analysis. Agriculture, ecosystems & environment, 144(1), 175-187. doi.org/10.1016 /j.agee. 2011.08.015.
- Khadem, A., Raiesi, F., Besharati, H., & Khalaj, M. A. (2021). The effects of biochar on soil nutrients status, microbial activity and carbon sequestration potential in two calcareous soils. Biochar, 3(1), 105-116. doi:10.1007/s42773-020-00076-w
- Khan, Z. H., Gao, M., Qiu, W., & Song, Z. (2020). Properties and adsorption mechanism of magnetic biochar modified with molybdenum disulfide for cadmium in aqueous solution. Chemosphere, 255, 126995. doi:10.1016/j.chemosphere.2020.126995
- Lam, S. S., Yek, P. N. Y., Ok, Y. S., Chong, C. C., Liew, R. K., Tsang, D. C., Park, Y.-K., Liu, Z., Wong, C. S. & Peng, W. (2020). Engineering pyrolysis biochar via single-step microwave steam activation for hazardous landfill leachate treatment. Journal of hazardous materials, 390, 121649. https://doi.org/10.1016/j.jhazmat.2019.121649
- Liang, S., Shi, S., Zhang, H., Qiu, J., Yu, W., Li, M., ... & Yang, J. (2019). One-pot solvothermal synthesis of magnetic biochar from waste biomass: Formation mechanism and efficient adsorption of Cr (VI) in an aqueous solution. Science of The Total Environment, 695, 133886. doi.org/10.1016/ j.scitotenv .2019.133886
- Litvinovich, A.V., Hammam, A. A. & Bure, V. M. (2016). Empirical Models of Water Holding Capacity of Sandy Soil, Meliorated by Different Biochar Fractions by Size (Laboratory Experiment). Izvestiya, Sant-Petersburg State Agrarian University, 45: 107-113.
- Luo, M., Lin, H., He, Y., & Zhang, Y. (2020). The influence of corncob-based biochar on remediation of arsenic and cadmium in yellow soil and cinnamon soil. Science of The Total Environment, 717, 137014. doi.org/10.1016/j.scitotenv.2020.137014.
- Luo, M., Lin, H., Li, B., Dong, Y., He, Y., & Wang, L. (2018). A novel modification of lignin on corncobbased biochar to enhance removal of cadmium from water. Bioresource technology, 259, 312-318. doi.org/10.1016/j.biortech.2018.03.075
- Martin J. P. 1950; The use of acid, rose bengal and streptomycin in the plate method for estimating soil fungi. Soil Sci. 69:215.
- Masto, R. E., Kumar, S., Rout, T. K., Sarkar, P., George, J., & Ram, L. C. (2013). Biochar from water hyacinth (Eichornia crassipes) and its impact on soil biological activity. Catena, 111, 64-71. doi:10.1016/j.catena.2013.06.025
- Mohamed, M. S., & Rashad, R. T. (2020). Studying Some Characteristics of Sandy Soil Amended by Water Hyacinth, Bean straw, and Compost. Egyptian Journal of Soil Science, 60(1), 53-65. doi:10.21608/ejss.2019.18969.1322

- Mohamed, W. S. & Hammam, A. A. (2019). Poultry manure-derived biochar as a soil amendment and fertilizer for sandy soils under arid conditions. Egyptian Journal of Soil Science. Egypt. J. Soil. Sci. Vol. 59, No. 1, pp.1-15. doi: 10.21608 /ejss.2019.6535.1229
- Mulvaney, R. L. (1996). Nitrogen Inorganic forms In DL Sparks (ed.). Methods in soil analysis Part 3 Chemical methods. SSSA Book Series No 5 SSSA, Madison, WI., 1123-1184.
- Naeem, M. A., Khalid, M, Aon, M, Abbas, G, Amjad, M, Murtaza. Β, Khan, W., & Ahmad. N. (2018) Combined application of biochar with compost and fertilizer improves soil properties and grain vield of maize, Journal of Plant Nutrition, 41:1, 112-122, DOI: 10.1080/ 01904167. 2017.1381734
- Najmudeen, T. M., Arakkal Febna, M. A., Rojith, G., & Zacharia, P. U. (2019). Characterisation of Biochar From Water Hyacinth Eichhornia crassipes and the Effects of Biochar on the Growth of Fish and Paddy in Integrated Culture Systems. Journal of Coastal Research, 86(sp1), 225. doi:10.2112/si86-033.1
- Nelson, D.W., Sommers, L.E., 1996. Total carbon, organic carbon, and organic matter. In: Sparks, D.L. *et al.* (Editors), Methods of Soil Analysis. Part 3, Chemical Methods. Soil Science Society of America Book Series No. 5. Soil Science Society of America American Society of Agronomy, Madison, WI, pp. 961–1010.
- Nielsen, S., Minchin, T., Kimber, S., van Zwieten, L., Gilbert, J., Munroe, P., Joseph, S., & Thomas, T. (2014) Comparative analysis of the microbial communities in agricultural soil amended with enhanced biochars or traditional fertilisers. Agri Ecosyst Environ 191:73–82
- Ouyang, L., Tang, Q., Yu, L., & Zhang, R. (2014). Effects of amendment of different biochars on soil enzyme activities related to carbon mineralization. Soil Research, 52(7), 706-716. doi.org/10. 1071/ SR14075
- Page, A. L., Miller, R. H. & Keeney, D. R. (1982). Methods of Soil Analysis: Part 2, Chemical and Microbiological Properties. Agronomy Series No 9, 2nd ed. American Society of Agronomy, Madison, WI.
- Patle, P.N., Navnage N. P., & Barange, P. K. (2018). Fluorescein Diacetate (FDA): Measure of Total Microbial Activity and as Indicator of Soil Quality. Int.J.Curr.Microbiol.App.Sci. 7(6): 2103-2107.
- Pokharel, P., Ma, Z., & Chang, S. X. (2020). Biochar increases soil microbial biomass with changes in extra-and intracellular enzyme activities: a global meta-analysis. Biochar, 2(1), 65-79. https://doi.org/10.1007/s42773-020-00039-1
- Pradhan, S., Abdelaal, A. H., Mroue, K., Al-Ansari, T., Mackey, H. R., & McKay, G. (2020). Biochar from vegetable wastes: agro-environmental characterization. Biochar, 2(4), 439-453. doi:10.1007/s42773-020-00069-9

- Rezania, S., Ponraj, M., Talaiekhozani, A., Mohamad, S. E., Md Din, M. F., Taib, S. M., . . . Sairan, F. M. (2015). Perspectives of phytoremediation using water hyacinth for removal of heavy metals, organic and inorganic pollutants in wastewater. J Environ Manage, 163, 125-133. doi:10.1016 /j.jenvman. 2015.08.018
- Rowell, D. L. (1994). Soil science: methods and applications. Longman Group UK Ltd., London, United Kingdom.
- Safian, M., Motaghian, H. & Hosseinpur, A. (2020). Effects of sugarcane residue biochar and P fertilizer on P availability and its fractions in a calcareous clay loam soil. Biochar, 2, 357-367. <u>https://doi.org/</u> 10.1007/s42773-020-00050-6
- Sahu, C., & Basti, S. (2020). Trace metal pollution in the environment: a review. International Journal of Environmental Science and Technology, 18(1), 211-224. doi:10.1007/s13762-020-02779-w
- Sakhiya, A. K., Anand, A., & Kaushal, P. (2020). Production, activation, and applications of biochar in recent times. Biochar, 2(3), 253-285. doi:10.1007/s42773-020-00047-1
- Sharma, A., & Aggarwal, N. K. (2020). Water Hyacinth: An Environmental Concern or a Sustainable Lignocellulosic Substrate. 11-19. doi:10.1007/978-3-030-35632-3\_2
- Shen, Z., Zhang, J., Hou, D., Tsang, D. C., Ok, Y. S., & Alessi, D. S. (2019). Synthesis of MgO-coated corncob biochar and its application in lead stabilization in a soil washing residue. Environment international, 122, 357-362. doi.org/10.1016/j.envint.2018.11.045
- Sindhu, R., Binod, P., Pandey, A., Madhavan, A., Alphonsa, J. A., Vivek, N., . . . Faraco, V. (2017). Water hyacinth a potential source for value addition: An overview. Bioresour Technol, 230, 152-162. doi:10.1016/j.biortech.2017.01.035

- Smolander, A. & Kitunen, V. H. (2002). Soil microbial activities and characteristics of dissolved organic C and N in relation to tree species. Soil Biology & Biogeochemistry, 34, 651-660.
- Song, D., Xi, X., Zheng, Q., Liang, G., Zhou, W., & Wang, X. (2019). Soil nutrient and microbial activity responses to two years after maize straw biochar application in a calcareous soil. Ecotoxicology and environmental safety, 180, 348-356. doi.org/10.1016/j.ecoenv.2019.04.073
- Stratton, M. L., Barker, A. V. & Rechcigl, J. E. (1995). Compost. Soil amendments and environmental quality., 249-309.
- Sun, W.-J., Li, M.-Y., Zhang, W.-J., & Tan, Y.-Z. (2020). Saturated permeability behavior of biocharamended clay. Journal of Soils and Sediments, 20(11), 3875-3883. doi:10.1007/s11368-020-02720-1
- Thi, D. P., Hang, N. N. T., Viet, O. T., Van, L. N., Viet, A. N., Lan, P. D. T., & Van, N. V. (2021). Sandy Soil Reclamation Using Biochar and Clay-Rich Soil. Journal of Ecological Engineering, 22(6),26-35. DOI: https:// doi.org/ 10.129 11/229 98993/137445
- Wu, W., Li, J., Lan, T., Muller, K., Niazi, N. K., Chen, X., . . Wang, H. (2017). Unravelling sorption of lead in aqueous solutions by chemically modified biochar derived from coconut fiber: A microscopic and spectroscopic investigation. Sci Total Environ, 576, 766-774. doi:10.1016/j.scitotenv.2016.10.163

تقييم الفحم الحيوي من ورد النيل كمحسن للأراضي الرملية محي الدين محمد عبد العظيم، زينب محمد صلاح وعمرو أحمد همام قسم الأراضي والمياه – كلية الزراعة – جامعة المنيا – مصر

الكلمات الدالة : الفحم الحيوى لورد النيل، مصادرة الكربون، الانحلال الحراري.

يعتبر استخدام الفحم النباتي المنتج من نباتات ورد النيل كمحسن للتربة وكمصدر للمغذيات والكربون العضوي حيلة فعالة للقضاء على هذه الحشائش المائية ذات المضار الكثيرة والسريعة الانتشار. يهدف هذا البحث إلى تقييم آثار إضافة الفحم الحيوي لنباتات ورد النيل بمعدلات وطرق مختلفة على بعض الخصائص البيوكيميائية والبيولوجية للتربة الرملية وإمكانية مصادرة الكربون التخفيف من حدة التغير ات المائخية. أظهرت النتائج أن التحال الحراري لنباتات ورد النيل عند درجة حرارة منه ومكانية مصادرة الكربون التخفيف من حدة التغير ات المائذية. أظهرت النتائج المراعة و ٣٠ دقيقة داخل الفرن أدي الي انتاج الفحم الحيوي بالخصائص الفيزيائية و ١٨ درجة مئوية و ٣٠ دقيقة داخل الفرن أدي الي انتاج الفحم الحيوي بالخصائص الفيزيائية والكيميائية المرغوبة. تُظهر صور المسح الإلكتروني (FE-SEM) حرارة ٥٠ ٢ درجة عن تغييرات كبيرة في البناء المسامي ومساحة السطح ومور فولوجيا السطح بسبب الكربة غير الكافية. كشفت النتائج بعد التحضين أن الخصائص البيوكيميائية و ٢٠ دقيقة داخل الفرن أدي الي انتاج الفحم الحيوي بالخصائص الفيزيائية و ٢٠ درجة مئوية و ٢٠ دقيقة داخل الفرن أدي الي انتاج الفحم الحيوي بالخصائص الفيزيائية و الكمون المعاج ومور فولوجيا السطح بسبب الكربة غير الكافية التائية عد التائج بعد التحضين أن الخصائص البيوكيميائية والمكروبيولوجية للتربة في المور و وتفاوت بعد لميع معدلات الإضافة من الفحم مقارنة بغير و وتفاوت بشكل ملحوظ وواضح عند جميع معدلات الإضافة الفحم الحيوي بالكنو ول بالكنو ول ينفي مالي مائدة على مالحول و وتفاوت بشكل ملحوظ بين إضافة الفحم الحيوي بطريقة الخاط مع التربة عن بالكنترول وتفاوت ألمالي المالية المالي المالي و وبنان بالمالي و ولفل مالي المالي و ولفل بالكن ولي العضاء على مقار في بالكنو ول العنوبي ولائم مالي المالي المائين المائين المائي المائية و راد الني المالي مائين المالي مالي مالي معدلات الإصافي و معالي مالي معدلات المائي و ولفل المالي و ولفرن ألفر الموي العامين و الموكيوي العام معالي و ولفري العام و الذي المالي و ومالي المالي و و الكنوول و منفق النائي مالي معنو ي فالكن و معالي و المائي المائي المالي المالي المالي المالي المالي و ويادي و والفوسور و الخلوم و النوبي الغذابة المالي و المولي و و الفي و و الموق و المالي و و الماية الحيوي و و الفوي و و و الموق المو